NLIS | Database User Guide



Sporting events, transit centres and live exporters

Livestock with electronic devices





This User Guide explains how to submit transactions and run reports for livestock identified with **electronic devices**. **Cattle** movements are always recorded on an **individual** basis, while **sheep** transactions must be recorded on a **mob basis**, regardless of whether or not they are electronically tagged. However, if sheep do have electronic tags, if you wish you can also record their movements on an individual basis.

For more information about mob-based movements, see the NLIS Database User Guide Sheep and Goats Mob-based movements.

When using the database, you can usually enter either a device's **NLISID** or **RFID** (Radio Frequency Identification Device) number. The first eight characters of an NLISID are the Property Identification Code (**PIC**) of the property that purchased the device. The NLISID is printed on the outside of the device and is linked to the RFID number, which is associated with the electronic chip inside the device.

Suggestions for improvements to this User Guide may be sent to support@nlis.com.au

Contents

Manage your account

Run reports

Reports	21
Beast enquiry (live exporters)	23
Boxed cattle query (transit centres and live exporters)	24
ERP PIC status (live exporters)	25
Mob-based movements summary (sporting events and transit centres)	26
Sighted livestock query (sporting events and transit centres)	27
Search the PIC register	28
View devices on my property	29
View large report results	30
View my transaction history	31
File format examples	<mark>32</mark>

Key



Tech Tips provide more information about topics featured in this guide. They can be found online at the NLIS website by clicking **Help Tools**.



Transactions

Submit a transaction to send information **to** the database.



Reports Run a report to get information **from** the database.





Create database account

To create a database account, you need internet access, a valid email address and a telephone or mobile number. If you have an existing database account for one type of livestock, there is no need to open an account for another type.

Creating an NLIS account

- 1. Go to www.nlis.mla.com.au
- 2. Click Create a new account
- 3. Fill in the Account details form online.
- 4. Tick 🗹 the box if you agree to the NLIS Terms of Use.
- 5. Click **▶ Continue** until you see a Confirmation & verification screen.
- 6. Type the verification code into the box.
- 7. Click **Send** to submit your application.

You will be issued with a NLIS user ID and password, usually within 7 days of applying for a new account.


Logging in to NLIS

- 1. Go to www.nlis.mla.com.au
- 2. Enter your NLIS user ID and password and click ▶Login
- 3. Refer to the appropriate topic in this User Guide for further instructions.

Logging out of NLIS

Your database session ends automatically if you stay on one screen for more than 20 minutes. If you do, you may lose any data you hadn't yet sent to the database.

1. When you have finished working with the database, click ►Log out to exit.







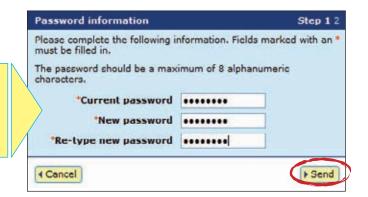
Although your unique 8-character NLIS user ID cannot be changed, you should change your system-generated password to a more memorable one the first time you log in or at any other time.

Instructions

- 2. Click Change password
- 3. Enter your old and new password details and click ▶ Send to submit the changes to the database.

Which livestock do you I want to work v What do you want to do	with Cattle 🔻		
I want to	(Please select)	-	
	(Please select)		
¢	Account management Change my types of investock View/edit my account details Noting the database of Livestock moved off my property Livestock moved onto my property Mob-based in transfers Mob-based out transfers Replaced tags Sighted livestock Transfer correction		Gu

Account inform	ation	Step 1 2 3 4 5
User ID		
userspor	Change password	
Account type		
Sporting event		
PICs (Property numbers are t		ned to you. Your PIC and tailtag
PICTEST4	A	
4 Back		► Continue



Passwords should be 2-8 alphanumeric characters, e.g. donny5.

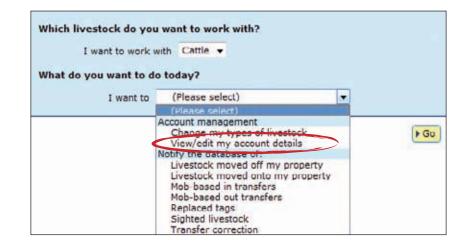
Do not enter spaces or special characters (e.g. ? ! &,).

Change contact details

Please ensure that your account details are current so that we can contact you if necessary.

Instructions

- 2. Click Continue
- 3. Edit details. You can only edit fields with a red asterisk*.
- 4. Click ► Continue until you see a Confirmation screen.
- 5. Click **Send** to submit the changes to the database.



Account inform	nation	Step 1 2 3 4 5
User ID	the second s	
userspor	(Change password)	
Account type		
Sporting event		
PICs (Property numbers are t	/ Identification Codes) assigned to he same.	you. Your PIC and tailtag
PICTEST4	*	
	-	
4 Back		Continue

Profile	information	i				Step 1 2 3 4 3
	* may be cha	inged.		not corre	ct or comp	olete. Fields marked
Mr	Adam	e	Smith	1		-
lea.	poant		Isuna			
Proper	ty/trading i	name	19			
The Oa	iks					
Addres						
475 Ru	sell Road					
own/	city				State	Postcode
Deniliq	uîn				NSW	2710
Phone	,	*Fax	1	Mobile		
02 9	696 5899	02 9696 6	285	0406 7	61 799	1
E-mai	1					
adam@	myfarm.com	.อน		0		
	2					
 Back 	J					Continue

If you change your postal address or no longer need a database account, email **support@nlis.com.au** so the NLIS Database Helpdesk can update your address or close your account.

If you change your email address, please enter your new one.

A phone or mobile number must be provided.





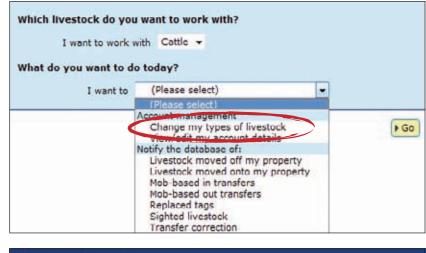
When you create an account, you must select all of the livestock types that you work with. If you work with multiple livestock types (for example, if you deal with both cattle and sheep) and have both of these linked to your account, you must always select a livestock type to work with on the homepage.

If there is only one livestock type associated with your account, you don't need to select it when you log in to the database.

To add or remove a livestock type, follow the instructions below.

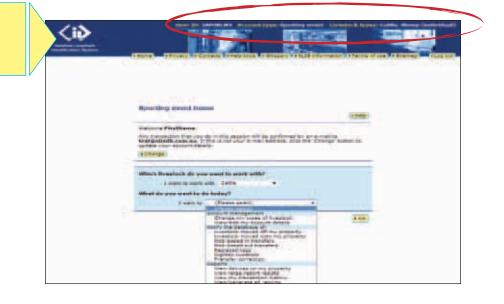
Instructions


- Select Change my types of livestock and click boo
- Tick (or untick) the appropriate box to select (or de-select) a livestock type and click Continue
- 3. If you have just added a new livestock type, you can now select it on the homepage.





Your account information and associated livestock types are displayed at the top of the screen.





Transactions

Sporting events, transit centres and live exporters must record information on the database to comply with state regulations relating to biosecurity and traceability.

The instructions in this guide explain how to submit transactions directly to the NLIS database.

If your company has specialised software installed that is integrated with the NLIS database, you may rarely need to submit transactions via the web interface.



To submit transactions listed on your homepage, select the name of the transaction and click **b**Go

Which livestock do you want to work with? The options for sporting events and transit I want to work with Cattle centres (pictured right) are slightly different What do you want to do today? from those for live exporters, but the process of submitting a transaction is the same. (Please select) -I want to Mob-based in and out transfers are Account management Change my types of livestock Go only listed if your State allows those View/edit my account details transactions for your account type. Notify the database of: Livestock moved off my property Livestock moved onto my property Mob-based in transfers Mob-based out transfers Replaced tags Sighted livestock Transfer correction When you want to move livestock onto/off your PIC Use the Livestock moved onto/off my and record the device numbers of each animal property transactions When you are a sporting event or a transit centre and Use the Mob-based in/out State regulations allow you to record cattle movements transfers transactions on a mob basis When you are a sporting event or a transit centre and State regulations allow you to record animals being 'sighted' on Use the Sighted livestock transaction your PIC before they return to the property they came from When you want to correct your previous transaction Use the Transfer correction transaction When you are a live exporter and want to assign a status Use the **Device status** transaction to a device When you need to replace a tag Use the **Replaced tags** transaction





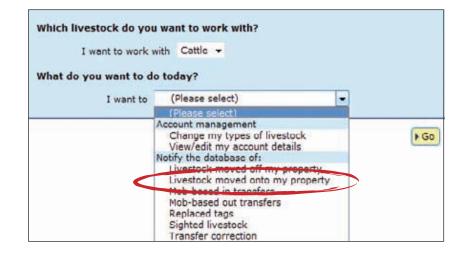
This transaction allows you to move livestock onto a PIC. It is the responsibility of the receiver of a consignment of livestock to ensure that movements onto their PIC are recorded on the database (except in the case of livestock moving into saleyards).

Do not use this transaction if you wish to record:

- > Livestock that are on your PIC temporarily and will return to the PIC that they came from (use Sighted livestock)
- Mob-based cattle movements (use Mob-based in transfers, if your State authority allows these)

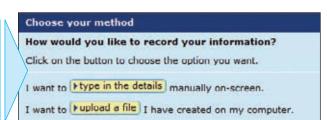
Instructions

- 1. Select a livestock type.
- Select Livestock moved onto my property and click ►Go
- 3. Choose one of two methods to submit the data.



The upload a file method allows you to move animals from one or more properties onto one property.

For more about this method, see **File format examples** at the back of this guide.

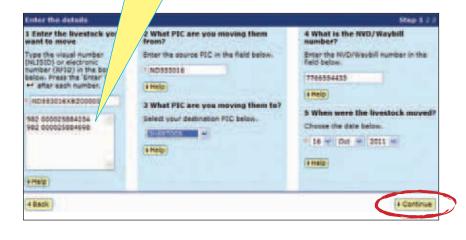


Type in the details method

Use this method to type or paste in the device numbers for animals to be moved onto a PIC.

- Enter details in the compulsory fields*. If there is an NVD/Waybill number associated with this movement, you must record this on the database.
- 2. Click **Continue** to proceed.
- 3. Click **Send** to submit the information.
- On the Receipt screen, click
 ▶ View my transaction history to check the upload status of the file.

For RFIDs, **leave a space** after the first three digits e.g. **982 000025884234.**







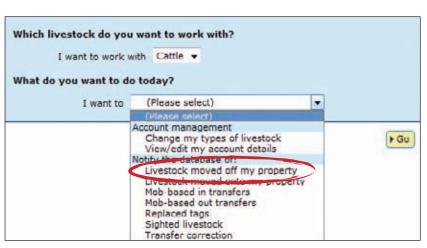
This transaction allows you to move livestock off a PIC. Although it is the responsibility of the receiver of a consignment of livestock to ensure that movements onto their PIC are recorded on the database (except in the case of livestock moving into saleyards), account holders can still move animals off their PIC to keep their current holdings up to date.

Do not use this transaction if you wish to record:

- > Livestock that are on your PIC temporarily and will return to the PIC that they came from (use Sighted livestock)
- > Mob-based cattle movements (use Mob-based out transfers, if your State authority allows these)

Instructions

- 1. Select a livestock type.
- 2. Select Livestock moved off my property and click ▶Go
- 3. Choose one of three methods to submit the data.

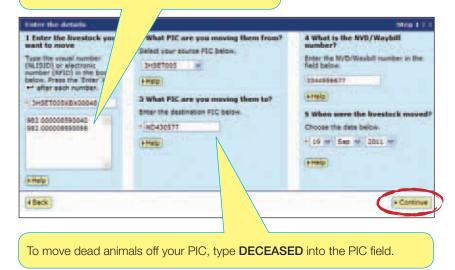


The upload a file method allows you to move animals off one property to one or more properties.

For more about this method, see **File format examples** at the back of this guide.

Choose your method How would you like to record your information? Click on the button to choose the option you want. I want to Fype in the details manually on-screen. I want to Fupload a file I have created on my computer. I want to Fchoose from the list of livestock on my property.

For RFIDs, **leave a space** after the first three digits e.g. **982 000025884234.**



Type in the details method

Use this method to type or paste in the device numbers for animals to be moved off a PIC.

- Enter details in the compulsory fields*. If there is an NVD/Waybill number associated with this movement, you must record this on the database.
- 2. Click **Continue** to proceed.
- 3. Click **Send** to submit the information.
- On the Receipt screen, click
 ▶ View my transaction history to check the upload status of the file.



Choose from the list method

Use this method to choose the animals from a list and move them off a PIC.

1. Choose a list to view.

If you choose **livestock moved onto** or **livestock bred on**, also specify a date range. If you wish to see active devices, tick the **Show only active devices** box.

- Select the appropriate PIC and click
 Continue to proceed.
- 3. Tick the boxes for all the animals that you wish to move off the PIC.
- 4. Click **Continue** to proceed.

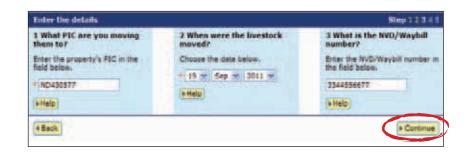
Choose your livestock	Step 1 2 3 4 5
Which livestock would you like to view? Enter the details below then click 'Continue'.	
I want to view all livestock currently on very my PIC: 3HSET005 between 19 livestock moved onto livestock break on Show only active devices.	
< Back	Continue

		Clinics print December 8			Bep 12141			
		The following livestable sers at Selectrops	il livestock	currently on sour PJ	£;			
		Which livestock do you we	nt to meve?					
		Event the freedout yes want sheek ken (9) in the first o is Circle (Specimic Internet) different is of paties (sheep)	States, Tabi in	en alas inersiste a lat.	by slaking an			
	terns 4 - 20 of 53. offected Herlin 3 Visuel Namber (ALISID)	Exclore number (\$752)	Fransier date	Samatoria RCC	NrCi Waybii 3	alayard rame and	tatue	Acto
1 E	2-08103010-020342			211212	-		46.63	785
1.1	3-5810864800048	182 000030788298		211227300	1	5 . 8	45.80	-181
T I		182 000010198205		34027005				18
1	3HSET005ABCOOKES	482 000045198271		2H107208	141			18
r r l	3402788348008885	102 000010100495		31027005				18
	34521005+8000067	982 000090186685	1	2H087308	*	-		10
-14	Inselected Address	182.000040185472	1.1	24567035				10
	INSET005×BCOC068	182 000040158889	1.0	01021000				18
F	3+541006A8C04070	102 000040100445	-	2410610205	12	-		- 18
	SHSPT00848CD0075	482 000080188289	9.5	146875000	14			1 in
11	345610654600013	982 000099185644	1	3HDE TOOS				-18
1.12			100	10057005	14	14		148
1	34521025+80000				12			1
• 17	3HEET015HEC013	To view your list o	on one	page				110
i r	INSETOSSABCOCO	select All items p	or nad	۰. ت ۵	(e) = 11			10
• E	IN-DETHEORY DOLD		ici pug	0.				110
11	3-55700548000078	-182 CODONS TERETTE	100	2HEETODS	Step 1.04	inch this Field for fills	29	14
1 11		102 000000105T#T		01027000	(Vale) not	terttiklitic) 💌		Yes
er o	3HBETUES-BCOOME	182 000045186585		34561308		in the last first out	8	1 Vet
e 1"	34587613+8C00541	102 000040*88101	-	10000	In-Gamera			-18
inter Bard	A Real page		_		(Annual I	al access to the	-	
being a	(+ Desent al + Lola	min maciny		erts per anger (2012	Standard .		ar av	1.000
15801				ALCONTRACTOR OF			-	ursin

When the results are displayed, if you want to search for specific items, click **Filter by** follow steps 1-2 on the filter screen and then click **Apply**.

To enter the movement details:

- 5. Enter details in the compulsory fields*. If there is an NVD/Waybill number associated with this movement, you must record this on the database.
- 6. Click **Continue** to proceed.
- 7. Click **Send** to submit the information.
- 8. On the Receipt screen, click
 ▶ View my transaction history to check the upload status of the file.





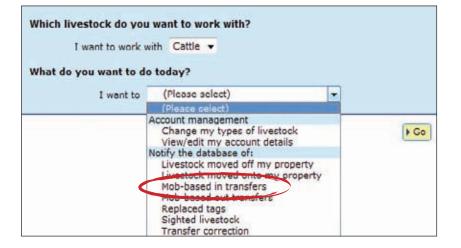


If your State authority allows you to record mob-based cattle transfers, instead of recording the device numbers of individual animals on the database, you can record details for one or more mobs of cattle that move onto a PIC. It may be useful to record movements onto sporting event or transit centre PICs this way.

This transaction is only available to some sporting event and transit centre accounts. If your State authority allows mob-based cattle transfers and these options do not appear on your homepage, email **support@nlis.com.au**

Instructions

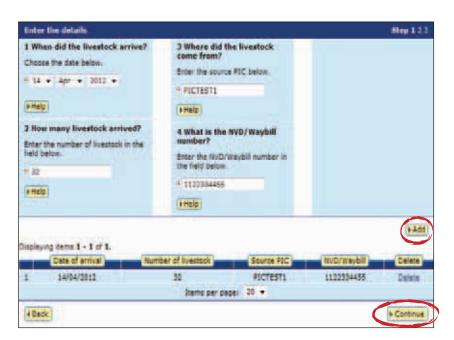
- Log in to the database using your sporting event or transit centre account.
- 2. Select **Cattle** as the livestock type.
- 3. Select **Mob-based in transfers** and click **Go**



Type in the details method

Use this method to type or paste in the details for the mobs to be moved onto your PIC.

- 1. Enter details in the compulsory fields*.
- 2. Click Add
- If you would like to enter information for more than one mob, repeat steps 1-2 as necessary. Otherwise, click ▶ Continue to proceed.
- 4. Click **Send** to submit the information.
- On the Receipt screen, click
 ▶ View my transaction history to check the upload status of the file.







If your State authority allows you to record mob-based cattle transfers, instead of recording the device numbers of individual animals on the database, you can record details for one or more mobs of cattle that move off a PIC. It may be useful to record movements off sporting event or transit centre PICs this way.

This transaction is only available to some sporting event and transit centre accounts. If your State authority allows mob-based cattle transfers and these options do not appear on your homepage, email **support@nlis.com.au**

Instructions

- Log in to the database using your sporting event or transit centre account.
- 2. Select **Cattle** as the livestock type.
- 3. Select **Mob-based out transfers** and click **▶** Go

Which livestock do yo I want to work What do you want to d	with Cattle -		
I want to	(Please select)	-	
	(Please celect) Account management Change my types of livestock View/edit my account details Notify the database of: Livestock moved off my property Livestock moved onto my property Mob-based in transfers Mob-based out transfers Repleced tage Sighted livestock Transfer correction		Go

Choose from the list method

Use this method to choose the mobs from a list and move them off your PIC.

- 1. Select the mobs you wish to move.
- 2. Click **Continue** to proceed.

	. You can also remov	list by clicking in the check e a tick by clicking on it. C	
Transfer date	Number of	sattle Source PIC	NVD/Way
14/04/2012	32	PICTESTO	1122334455
10/04/2012	585	PICTEST2	9988776655
17/04/2012	41	PICTEST3	1133557799
18/04/2012	92	PICTEST4	2244668800
06/04/2012	439	PICTESTS	2244664466
elect all Deselect	all		

To enter the movement details:

- 3. Enter details in the compulsory fields*. If there is an NVD/Waybill number associated with this movement, you must record this on the database.
- 4. Click ► Continue to proceed.
- 5. Click **Send** to submit the information.
- On the Receipt screen, click
 ▶ View my transaction history to check the upload status of the file.

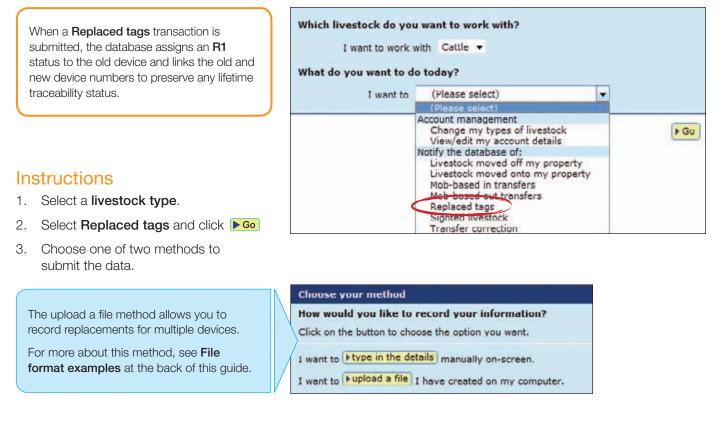
Enter the details		Step 1734
1 When did the livestock depart? Choose the date below. = 28 + Apr + 2012 + = Help	2 Where were the livestock sent to? Enter the destination FIC below. * FICTEST? FHelp	3 What is the NVD/Waybill number? Enter the NVD/Waybill number in the field below. = 3877881100 (+Help)
4 Back		+ Contin





This transaction allows you to link the old and new device numbers on the database and maintain any lifetime traceability (LT) status already associated with an animal. Although devices should remain with an animal for life, if they are lost after attachment to an animal or cannot be scanned electronically, they should be replaced.

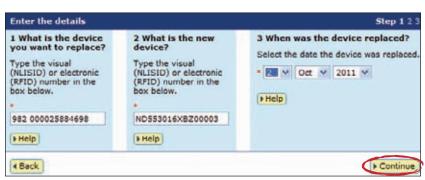
Any device statuses associated with the old device will apply to the new one. If you do not have the old device and do not know its RFID or NLISID number, you cannot submit this transaction and the animal's LT status will be lost.



Type in the details method

Use this method to type or paste in the old and new device numbers and link the tags for one animal.

- Enter details in the compulsory fields*. Enter the device number for the old device in the first field, and the new one in the second field.
- 2. Click **Continue** to proceed.
- 3. Click **Send** to submit the information.
- On the Receipt screen, click
 ▶ View my transaction history to check the upload status of the file.





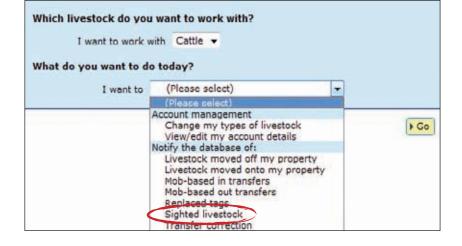


If your State authority allows you to record this transaction, you can record the presence of animals sighted at temporary locations (like agricultural shows, sporting events or transit centres) on a specific date, without having to record a movement off their PIC of residence. This transaction should only be used for animals that will return to the property they came from.

This transaction is only available to some sporting event and transit centre accounts. If your State authority allows **Sighted livestock** transactions and this option does not appear on your homepage, email **support@nlis.com.au**

Instructions

- Log in to the database using your sporting event or transit centre account.
- 2. Select a livestock type.
- 3. Select Sighted livestock and click ▶Go



Choose your method

How would you like to record your information?

Click on the button to choose the option you want.

I want to Htype in the details manually on-screen.

I want to Fupload a file I have created on my computer.

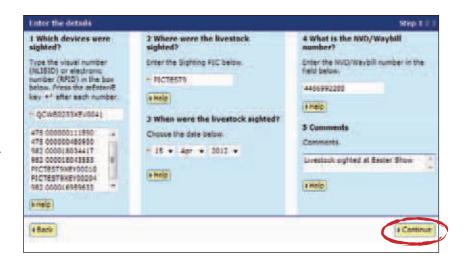
The upload a file method allows you to record animals sighted on one or more PICs.

For more about this method, see **File format examples** at the back of this guide.

Type in the details method

Use this method to type or paste in the device numbers for animals sighted on a PIC.

- 1. Enter details in the compulsory fields*.
- 2. Click **Continue** to proceed.
- 3. Click **Send** to submit the information.
- On the Receipt screen, click
 ▶ View my transaction history to check the upload status of the file.







To submit a transfer correction, you must know the **Upload ID** of the transfer you wish to correct. You can find this by running the **View my transaction history** report.

You can amend the following transactions:

- Livestock moved onto/off my property
- Mob-based in/out transfers (sporting events and transit centres)
- Sighted livestock (sporting events and transit centres)

If the transfer you want to correct was the most recent one recorded for an animal, you can:

- → Edit one or more transfers in an upload
- → Remove one or more transfers in an upload
- → **Remove all** of the transfers in an upload

You can only correct the same transfer once, so check the **Upload ID** that you enter and the **Confirm details** screen very carefully before you perform a **Transfer correction**. Retain the **new Upload ID** for any **Transfer correction** transaction. Should you need to amend a transfer that is not the most recent one recorded for the animals, contact your State authority or the NLIS Database Helpdesk.

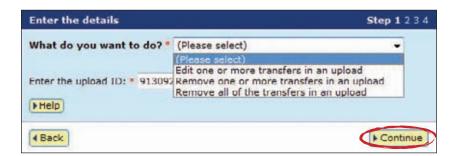
Instructions

- 1. Select a livestock type.
- 2. Select Transfer correction and click ►Go
- 3. Choose one of three methods to submit the data.
- Enter the Upload ID of the transaction that you wish to amend and click ▶ Continue

Which livestock do you want to work with? I want to work with Cattle -

What do you want to do today?

I want to	(Please select)	-	
	(Please select)		
	Account management Change my types of livestock View/edit my account details		F Gu
	Notify the database of: Livestock moved off my property Livestock moved onto my property Mob-based in transfers Mob-based out transfers Replaced tags Sighted flowstock Transfer correction	14 1	





Edit one transfer in an upload (Edit item)

Use this method to edit **one or more fields** for **one device or mob** that has been previously transferred, for example if one animal was moved on a different date to the other animals you transferred.

After you submit your changes, the edited items will be shown in orange.

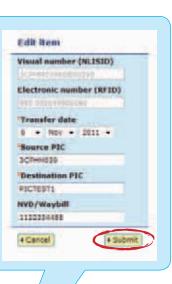
- 1. Click the **Edit item** link for the device or mob-based transfer that you wish to correct.
- 2. Edit the appropriate fields in the **Edit item** pop-up window that appears.
- 3. Click **Submit** to save your changes.
- 4. Click **Continue**

vine items 1 - 28 of 29.

- Check the confirm details screen carefully. If the information is correct, click ▶ Send to submit the file to the database.
- On the Receipt screen, click
 View my transaction history to check the upload status of the file.

The following livestock were transferred by upload II	Di 9130921
Which transfers do you want to edit?	
Select the transfers you want to correct as a group f then click "Edit selected items". To change an individ- dem".	
Click 'Continue' when you have finished. Click Back different list of standers.	If you want to select 8
(a metp)	

		(And an and a second se		in the paper					-
-	inct all	Cecelect al		Items par page:	20 +	_	+ Apply		A Clos
0	12	3CFHM039x8000394	882 000116309611	06/11/2011	30718039	345	3CPHM	009H8800298	
8	13	3CPHM039X6000379	982 000116509311	06/11/2011	SCPHM038	3HE		find, then click 'A	
٩.	The second	3CPHH039X8D00349	982 000116809221	06/11/2011	3CPHH039	SHE		finter the text th	
7		3CPHM039X8D00365	982 000116509420	06/11/2011	3CFHM039	SHE		Select the field to umber (NL1510)	
\$	21	3CPHH039X8800355	982 000059900093	06/11/2011	307494039	3H51	1005	1122334455	201
\$		3CRHM039X8800345	982 000059900101	06/11/2011	3CFHH039	3191	1005	1122334455	Edt.
4	1	3CFHM039X8800344	982 000059900460	06/11/2011	3CPHN038	3H50	1005	1102334455	Eqt.
2		3CPHM039X8800343	982 000059900150	96/11/2011	3CPHH039	2151	1005	1122334465	Eat
2	10.	3CPHH039X8800342	982 000059900080	06/11/2011	3CFHH039	215	TOOS	1122334465	101
1		3CPHH039X8800318	982 000059900057	06/11/2011	3CFH81039	3101	TOOS	1122334455	Lot
0	8	3CPHM034X8800317	982 000099930086	06/11/3011	зсяниозя	3455	1005	1123334458	Ref.
1	1	3CPHM03998800316	982 000059900576	06/11/2011	3CPHH028	3151	1005	1122334459	ndit.
1	11	3CPHM039X8800315	982 000039900579	06/11/2011	3CPHM039	3165	TODS	1122334458	Edd.
1		3CFHH039X8800314	982 000059990610	06/11/0011	3CFH8035	3455	1005	1100354455	Edit
	D.	3CFHM039X6600313	982 000059930112	06/11/2011	30710038	3458	1005	1122354455	Eat
1		3CRHH039X8800312	982 000059900667	06/11/2011	307111030	3458	1005	1122334455	242
1		3CFHW039X8600311	\$82 000099900122	06/11/2011	307448039	3H58	1005	1122334455	Edt.
í.		3CPHH039X8800300	982 000059899989	06/11/2011	3CFHH039	3458	1005	1122334455	100
	1	3CPHH039X8800299	982 000059900040	06/11/2011	30494039	3450	TOOS	1122334455	1.01
		3CFHH038X8800398	962 000059900060	06/11/2011	3CFHH038	3H58	1005	1122354455	Eat





Edit multiple transfers in an upload (Edit selected items)

Use this method to edit **the same fields** for **multiple devices or mobs** that have been previously transferred, for example if you entered an incorrect PIC.

After you submit your changes, the edited items will be shown in orange.

- Tick the boxes for the devices or mobs you wish to edit or click Select all if you wish to edit all of the devices or mobs in one upload.
- 2. Click **Edit selected items**
- 3. Edit the appropriate fields in the **Edit selected items** pop-up window that appears.
- 4. Click **Submit** to save your changes.
- 5. Click **Continue**
- Check the confirm details screen carefully. If the information is correct, click ▶ Send to submit the file to the database.
- On the Receipt screen, click
 ▶ View my transaction history to check the upload status of the file.

Connect your selected transfers The following livestock were transferred by uplead ID: 9130921 Which transfers do you want to edit? Select the transfers you want to correct as a group from the following list and then dick Edit selected items. To change an individual transfer click on 'Sdit ban'. Click 'Continue' when you have finished. Click 'Back' if you want to select a different list of transfers. Fitelp

Displaying items 1 - 20 of 39. Number of selected items: 5

15	eléct all	+Deselect sll		Itema per peger	20 +		(residents)		+riler b
-	101	11 Mest page					+ Apply	NUCLEOCARA.	· Close
ė.	0	SCPH9103936000394	882 000116509611	06/31/2011	3CPHM039	3H5	3CFHH0	91500398	
9	0	3CPHM039X8D00379	982 000116509311	06/11/2011	3CPHN039	3HE		inter the text the rid, then click 'Ac	
	10	3CPHM039X5000369	582 000118509221	06/11/2011	307411025	SHE	Visual ru	mber (NLISID)	
2	23	3CPHH039X8000365	802 000116309420	06/11/2011	3CPHN039	SHE	Step 1. 5	elect the field to	filter by
ā	11	3CRHH039X8800355	1000000000000	06/11/2011	307494035	SHOE	TOOS	1122324435	filt.its
5	21	SCRHH029X8800345	852 000059900101	05/11/2011	3CRHH039	3H52	7005	1122234455	Edit.to
a,	10	2CFH0039X6800244	FE3 000059900440	96/11/2011	307444029	DHEE	1005	1122224455	101.01
3		3CFHM039X6800343	982 000059983120	06/35/2013	3CPHH039	2458	TOOS	1122224455	Lat. to
à	25	\$CPH0039X8800342	982 000099900380	04/11/2011	30444035	3458	1005	1122334459	202.00
ŝ	-	3C#HH034X8800318	HEJ 000084800087	06/11/2011	SCFHH034	3458	1005	1122234488	and in
¢.	10	3CPHM039X5500317	982 000059930056	06/31/2011	307411055	SHSE	1005	1177334455	£d1.tr
ŧ.		3CFHM039X8800318	982 000059900576	06/11/2011	30711035	SHEE	1005	1122334455	Editor
£		3CPHN039X8800315	983 000059900579	06/11/2011	3CRHH039	SHEE	T005	1122334455	202.00
τ.	V	3CPHM039X8800314	982 000059930610	96/11/2011	3CPHH038	3456	1005	1122334455	201.01
s'		3CPHM038X8800313	982 000055930112	06/11/2011	3CPHM055	PICT	6673	1122384455	201.01
5	\cap	3CPHH039X6800312	982 000059900667	06/11/2011	3CPHH029	PICT	1571	1122224455	Edit Ho
i.	V	3C#HM039K8800311	\$62 000059908122	06/11/2011	SCRHN009	3495	1005	1122334455	200.00
1	1	2CPHP1039988800300	902 000059899909	06/11/2011	307949039	PICT	OUTS	1122234455	Lift in
i.	90	3CPHM039X6800299	HE2 000059900040	06/11/2011	3CPHH039	FICT	ISTE	1122334455	Lot o

Edit selected items

* Nev + 1011 *

Transfer date

Source PIC

NVD/Waybill 1122334455

4 Cancel

Destination PIC PICTESTI

ЗСРНМ039



Remove one or more transfers in an upload

Use this method to remove **one or more devices or mobs** that have been previously transferred, for example if you included an incorrect device in a transfer.

- Tick the boxes for the devices or mobs you wish to remove, or click Select all if you wish to select all of the devices or mobs.
- 2. Click **Continue**
- Check the confirm details screen carefully. If the information is correct, click ▶ Send to submit the file to the database.
- On the Receipt screen, click
 ▶ View my transaction history to check the upload status of the file.

	The state	io remove a fisk by indiang on 4 o Click Back I sou want to res	uest a different list	of transfers.		
	ma 1 - 20 of 26. Install fama: 5	Electronic number (1922)	Transfer data	Strates PSC	Construction HIC	N/D/Hereit
()	308++1033+8603298	482-020494900040	06718/2011	30494835	24967102	1122004400
100	3074-840304-88000040		06/13/0011	307494638	D-CITIGE	
V	00000840004436		56/13/2011	307444338	24027005	1111114488
	307101030100000013	185 010000000112	88/15/8415	Strumst	2-027100	\$100004488
()	308444038488333313	NET CODESHOODINT	08/12/2015	-	24587905	11222234488
	30710103810001313		Devidentia.	327499835	prostold .	
$\mathbf{\nabla}$	307++1028×88000314	RES 00000000000	05/12/0011	307999038	2+021008	
	300000000000000000000000000000000000000	101 1200 01902019	0011170011	2010000220	24861988	1122204400
COLUMN 1	3CP-44C38488355318	981 000086900576	06/11/2011	SCRIMESE	24577308	1122234488
ALC: NO	SC###C38+8638317	00000000000000000000000000000000000000	10/11/0011	303444438	34967495	1111104488
	SCREEKS SALES	SAS DISCREGATION OF	BATI LIBRO .	32244435	D-DETUGE	
1.25	3074403948803342	982 000288900380	06/12/2011	30340823	2-0571005	1122254485
1000	307141039188333131		0011-1/2011		2-627205	112220-010
6. E	307+0128+89222+4	08+000920000 288	06/13/2011	2074/1022	2-027300	1122204488
121	307171200-00003010		BRISSING	227479232	2-027902	11222034425
	\$C7++404+6600008	982 0000889000WS	06/11/2011	DCFHHRIF	3+SET008	1122104488
		985 000122008405	DECLEMBER .	30910439	Step 3: Salart the	Hald to that by
r (*)	30744403448333388	982 020124509223	08/11/2011	32544438	tiquel number (h	nuun 🖌
6128113	3CPHHIDSHIPDODD19	981 00011000000111	00110/0011	30749855	Step 2. Ettar the	
r. 11	2014030448000384	682 000124509411	08/13/2013	307494033	201-0-020-0000	and a
With CT	a Next page				(+Apply)	+ Coor
fielect all	admaniant all		migariada) 20		10.000047	The state of

Remove all transfers in an upload

Use this method to remove **all of the devices or mobs** that have been previously transferred **in one upload**, for example if you wish to entirely remove a transfer for all of the devices or mobs affected.

There is no need to select all of the devices or mobs when using this method, but to ensure that you remove the correct ones **be particularly careful when entering the Upload ID**.

- Check that the confirm details screen shows the correct Upload ID and confirm all the details on this screen carefully.
- If the information is correct, click ▶ Send to submit the file to the database.
- On the Receipt screen, click
 ▶ View my transaction history to check the upload status of the file.

104	are about to RemoveAll !	he following transfers on uplo	ad ID: 9130921			
	wing items 1 - 20 of 39. Visual number (NUSSID)	Electronic number (RFID)	Trenafer date	Source PIC	Destination PEC	NVD/Weshil
	3CPHH009K8800295	982 000059900046	06/11/2011	302910029	3HSET005	1122034455
2	3CPHH039X8800299	982 000069900040	06/11/2011	3C7HH039	DHSET005	1122334485
6	3CPH1059X8600300	982 000039899989	06/11/2011	50710039	3H8E1006	1122334489
	3CPH0039X8800311	952 000059900122	96/11/2011	307401039	SWSETCOS	1122334485
	3CFHH009K8000112	982 000099900667	06/11/2011	307101038	DHSETOOS	110000++88
5	3CFHH039KB600313	982 000089930112	06/11/2011	3C7HN039	345E1005	1122334488
10	3CFHH039K8800314	982 000099930610	06/11/2011	307HM039	SHSETOOS	1122254455
10	SCRHMODEXBEDO318	982 000089900979	06/11/2011	SCRHM03R	SHEETCOS	1122554488
11	3CPHM039K8600316	982.000059906575	06/11/2011	3CPHM038	SHSET005	1120334485
6	3CPHH039K6600317	982 00009930088	06/11/2011	3CPHN039	3H521005	1122534455
21	SCPHH039K8800318	982 000059900057	06/11/2011	3CPHN039	SHEETDOS	1122334485
2	307111039188800342	982 000059900360	06/11/2011	30/1028	2HSE7005	1122504455
a 1	SCRHHOSBKBBDOS43	##2 000099900150	04/11/2011	3CPHH038	DHSETCOS	1122334485
4	3CPHH039K8800344	982 000089900480	06/11/2011	307101039	DHOETOOD	11222234480
5.	3CPHM039K8600348	982 000089900101	06/11/2011	307994039	3MSE7005	1122334488
6	3CFHH009KB60038E	982 000059900081	06/11/3011	3CFH14039	3HSET005	1111304495
	SCRHH038KED00086	#83 00011690#420	08/11/2011	SCRHM038	24587005	1122284485
	эсяннозякероозея	983 000116809321	06/11/3011	3CPHH039	SHEETDES	11222204485
4	3CPH-1039K8000079	982 000110509311	06/11/2011	3CPHH039	DHSETDOS	11222304455
10	SCPHH059X8D00394	983 000116809611	06/11/2011	307481039	BHSETDOS	1122334455
-	solo in Diestra	pe.	A CONTRACTOR OF		the second second	100
-	OTHER DESIGNATION OF	End Banks	ri paget : 10 +			_



This transaction allows you to record important information about one or more devices and/or the animals they may be attached to on the database. If a device has been lost after attachment or you can't locate an animal or determine whether it has died or been sold, this information can be recorded on the database.

You can only assign a device status which is authorised for your account type. More than one device status may be applied to an RFID tag at any given time.

To find out whether devices registered to a property have any statuses assigned to them, you can run the **View devices on my property** report. Devices with an inactive status are excluded from current holdings reports that are available from the database.

When you can't locate animals and don't know whether they died on your property or were sold	> wish	sign a Device status of IA to devices you h to make inactive, so that they are not inted as current holdings on the database
When an animal has lost a tag	>	sign a Device status of L2 to devices lost or attachment
	/	

If you would like to know more about device and PIC status codes, refer to the **PIC and device status codes** Tech Tip.





Instructions

- 1. Select a **livestock type**.
- 2. Select **Device status** and click **Go**
- 3. Choose one of three methods to submit the data.

I want to work	with Cattle 👻	
What do you want to d	o today?	
I want to	(Please select)	-
	(Pleace celect)	
	Account management	
	Change my types of livestock	▶ G
	View/edit my account details	_
	Notify the detabase of:	
	Device status	
	Littlenguing	
	Livestock moved off my property	
	Livestock moved onto my property	
	Replaced tags	
	Transfer correction	

Choose your method

How would you like to record your information?

Click on the button to choose the option you want.

- I want to Hype in the details manually on-screen.
- I want to bupload a file I have created on my computer.
- I want to + choose from the list of livestock on my property.

The upload a file method allows you to assign the same status or different statuses to multiple devices.

For more about this method, see **File format examples** at the back of this guide.

Type in the details method

Use this method to type or paste in the device numbers for the animals and assign the same status to all of them.

- 1. Enter details in the compulsory fields*.
- 2. Enter comments (optional).
- 3. Click ► Continue to proceed.
- Follow the prompts to confirm the details and click ▶ Send to submit the information.
- On the Receipt screen, click
 ▶ View my transaction history to check the upload status of the file.



You can type up to 256 characters but only the letters a-z or A-Z and numbers 0-9 in the Comments field.



Choose from the list method

Use this method to choose the animals from a list and assign the same status to all of them.

1. Choose a list to view.

If you choose **livestock moved onto** or **livestock bred on**, also specify a date range. If you wish to see active devices, tick the **Show only active devices** box.

- Select the appropriate PIC and click
 Continue to proceed.
- 3. Tick the boxes for all the animals that you wish to assign the same status.
- 4. Click **Continue** to proceed.




		Channel your Reserved R			Material			
		The following livestock were PSC10513	a all Buestock of	errently on you	n¢:			
		To which livestock do y	iou want to assig	fanteten n				
		Bellet the livestock that a box (1/1) is the first only easts. Divis Continue who ofce Beck to view a strife	eter, Viso dan verrer	re a bos by dea	rg the check box			
		(SPEE)						
	terni 8 - 39-cl 34. Intecht perig: 8						-	1.1.1.1.1.1
	Valie number (vol332)	Bestrons runber (AFE)	Pransfer date	VerdoreRIC	N/C/Revolute	Jainterd varie	Status.	Acres
F (11)	3MUD404648900040	802 0000100×1704	39108-2009	10218070	faureas	-		185
	+1078573x8+10071	NED 000024989454	39-01/2018	20278575	TASTRAS	20		185
1		NED 000031344040	18/08/2018	10078070	4892	1		ies
 E5.0 	49278373X842x030	982-008010103086	20.08/2007	4078573	-2925		(HLS.N	185
¥ (0) [802 000034548221	-08/08/0012	10078070	**	-	[945.00]	182
4 (C)	#\$178573X8Y00085	NE2 058057952444	17 1 1 1	40078575	\$2545678	10		185
判理し	PECTENTILEBODDE	RE1 004300034991	30/01/0018	49078973	1234847	-		1.182
 E 	+127857518800002	¥81 0003000\$7525	10010015	40076573	\$294887			185
* 81		#81 000300088443	30/07/0018	*52781079	1234847	-		185
\$2.57		NS1 22830008584	38/97/2015	40276573	\$254847			185
0 221	PECTENTLUBROODDE	811 008300088454	30/07/0018	10078010	1214847	-		ies
19 E	*927857518800004	NO1 000300031912	38/07/0015	40076573	\$294847			185
0 E		and the substances of	20100-0012	all the set of	-10486	-		185
林田一	+127857518800000	To view your li	et on one	naga	4847			185
# 21	FICTOSTILIANDODO				4847	-		185
18 -01-	+10185774825000	select All item	s per pag	ge.	4847	• •		185
#7 E	Sciestone inter			100.00	and the second second	Delem the field to	101121	182
# 21-	+10785774825004	NET SPANARAMENT	X	4014515	14		•	185
# 211	+107897248100003		and a	49238849		Briter the beat the lost, then pick Ap		145
10 M	+927851348+00085	****		18913	TASTER			185
1001110	1 12 Distription				1400		P Close	
- Select of	(+Deserved all) +Ook	ann dagers	Jan	te per pager 34	-		a minter and	+tops:

To enter the device status details:

- 5. Enter details in the compulsory fields*.
- 6. Enter comments (optional).
- 7. Click **Continue** to proceed.
- 8. Click **Send** to submit the information.
- 9. On the Receipt screen, click
 ▶ View my transaction history to check the upload status of the file.





Reports

Sporting events, transit centres and live exporters record information on the database to comply with state regulations relating to biosecurity and traceability.

To retrieve information from the database, you can run various reports. For example, the **View devices on my property** report allows you to find RFID and NLISID numbers to submit transactions.


You can also filter your report results and export data to another file. This information can help you to manage your business more effectively.



To run reports not listed on your homepage, click View/generate all reports to see a list of all reports available for your account type.

The options for transit centres and live exporters are slightly different from those for sporting events (pictured right), but the process of running a report is the same.

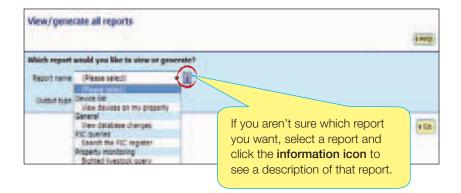
Which livestock do you want to work with?



ect

tip

I want to	(Please select)	-	•	
	(Please select)			
	Reports			6
	View devices on my propo View large report results View my transaction histo			(FC



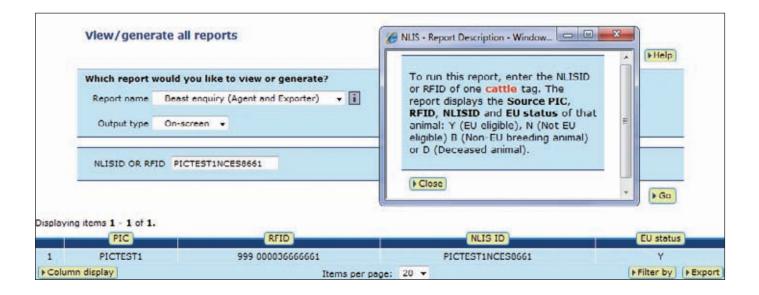
When you want a list of devices on a property	Run the View devices on my property report
When you are a live exporter and want to check a PIC's ERP status	Run the ERP PIC status report
When you are a sporting event or a transit centre and want to check sighted livestock transactions recorded for your PIC	Run the Sighted livestock query
When you are a live exporter or a transit centre and want to check which PICs may have consigned cattle that are boxed together	Run the Boxed cattle query
When you are a live exporter and want to check an animal's source PIC or EU status	Run the Beast enquiry (Agent & Exporter) report
When you want to check transactions were successful	Run the View my transaction history report



This report allows you to check the PIC of consignment (source PIC), RFID, NLISID and EU status of one animal at a time.

- 1. Log in to the database using your **live exporter** account.
- 2. Select a livestock type.
- 3. Select View/generate all reports and click ► Go
- 4. Select Beast enquiry (Agent and Exporter).
- 5. Enter the animal's RFID or NLISID number and click ▶Go









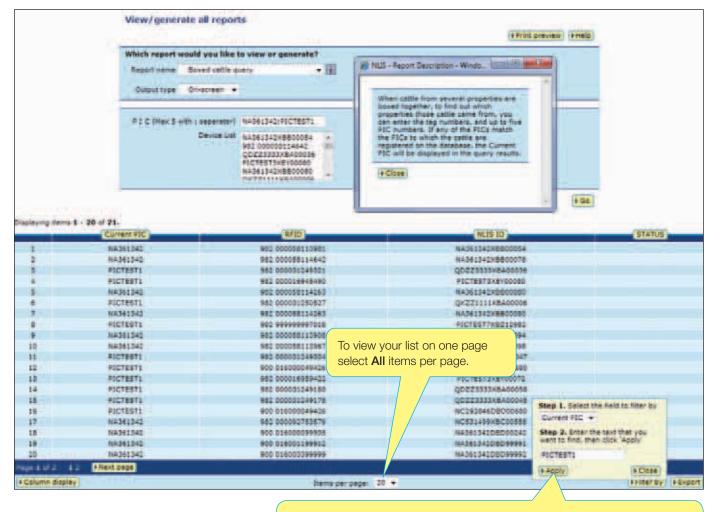
This report helps you to identify which PICs may have consigned animals that have been boxed together at a transit centre or export depot.

You may enter up to five PICs and multiple RFID and/or NLISID numbers. If any of the device numbers are registered to one of the PICs that you entered, the details will be displayed in the report results. If the device numbers are not registered to any of the PICs you have entered, a message informing you that the device is not registered to any of the PICs submitted will be displayed. The 'Current PIC' column shows the 'PIC of consignment'.

Instructions

- 1. Log in to the database using your transit centre or live exporter account.
- 2. Select a livestock type.
- 3. Select View/generate all reports and click ► Go
- 4. Select Boxed cattle query.
- 5. Enter up to five PICs.
- 6. Enter in the RFID and/or NLISID numbers and click ▶Go

Which livestock do you want to work with? I want to work with Cattle What do you want to do today? I want to (Please select) (Please select) Reports ERP PIC status View devices on my property View large report results View quereate all reports



When the results are displayed, if you want to search for specific items, click **Filter by** follow steps 1-2 on the filter screen and then click **Apply**.





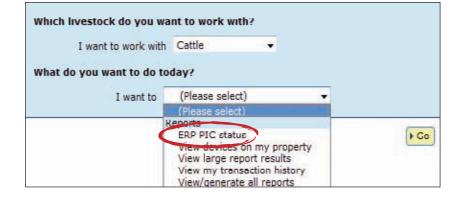
Check ERP PIC status

Regulatory authorities can assign a property status to properties that are associated with the Extended Residue Program (ERP). For example, the OC status indicates that a property has a chemical residue history.

To prepare for the arrival of livestock at the export depot, you should check the ERP status of properties. If the results indicate 'Clear no test', you do not need to take precautions.

Results will only be disclosed if you are authorised to view this information for the PIC you have entered. If the results indicate a risk, you may need to manage animals from affected properties to contain the risk.

- 1. Log in to the database using your **live exporter** account.
- 2. Select a livestock type.
- 3. Select ERP PIC status and click **FGO**
- Type or paste in the PIC numbers and click ►Go



		View/	generate all reports		a Seles president () (elp.	
		Which e	eport would you like to view or ger	nerate?	1 42 Apretary a maximum later limit	in data lingt	
			name BAF HC status 4 type On-screen +	• (14)		c	
		Preser	ty demification Code #JCTEBTO #ICTEBTO #ICTESTO #ICTESTO #ICTESTO #ICTESTO #ICTESTO #ICTESTO	1	HOM		
						de -	
Displaying terms 1- (852) (8	- 11 of 11. Irogram Code an St	atus code ana		Status co	de description		Vala
		atus code			-	-	
81C 8	rogram Cade an Si	C AQ		Cite	de description	-	765
1 PICTESTO	All All			Cler AQ - Anthrex gueranthe	de description	-	765
2 #ICTESTO 2 #ICTESTO 2 #ICTESTO	All All AQ	0 40		Clea AQ - Anthrax, overanthe E10 - TEST 1 LOT	de description mind test . Nat for human sankumption.		785 780 780
1 AICTESTO 2 AICTESTO 3 AICTESTO 3 AICTESTO 3 AICTESTO	All AQ ENDO	0 AQ 810		Clea #Q + anthrax evenentine #10 - 7857 1 L07 Clea	de description en no test Nai for human scheumption. 13k 20 FOR HOLD ALL		765 765 765 765
(#30) (# 1 #ICTESTO 2 #ICTESTI 3 #ICTESTI 4 FICTESTI 4 FICTESTI	rogram Cade Bi 40 40 ENDO 40	0 40 210 0 0 730		Clea AQ - Anthrex puerantine E10 - TEST 1 LOT Clea nding results recommended. (PContest	de description enno teal . Nat for human sonaumption. This to Rok HOLD ALL anno teat		765 765 765 765
(12) (1 1 4(c1651) 2 4(c1651) 3 4(c1651) 3 4(c1651) 4 1(c1651) 5 4(c1651) 5 4(c1651)	AD AD AQ BNDO AD AD AD AD AD AD AD AD AD AD AD AD AD	C AQ 810 C C	13V - Lot test for QCB. Hold ell cette per	Clea #Q +Anthrax puerantine E10 + TEST 1 LOT Clea nding results recommended. (#Comest state meet hyder	de description en no test Nai for human scheumption. 13h 20 ROK HOLD ALL er no test er no test er to test	Step 1: Salectma field to file Status code •	11111111111111111111111111111111111111
1 FICTESTO 1 FICTESTO 2 FICTESTO 3 FICTESTO 3 FICTESTO 4 FICTESTO 5 FICTESTO 5 FICTESTO 5 FICTESTO 6 FICTESTO 6 FICTESTO	All All AQ BHDO All All ALL ALL ALL ALL ALL ALL ALL ALL	0 40 210 0 0 730	13V - Lot test for QCB. Hold ell cette per	Des AQ - Anthres, querentins B10 - FEST 1 L07 Cles Ores nding results recommended. (#Oament state meet hyder Test 1 enimel in every fot for GCs 53 Cles	de description enne leat Nat for human sansumption. 131 50 FOR HOLD ALL in na taat na 70 taat is skahtors may test and recease test skroas a sufforty approval.) molid carcase and companions can be releat er na taat	Step 1. Selectma field to file	Tes Tes Tes Tes Tes
HE HICTESTI 1 FICTESTI 2 FICTESTI 3 FICTESTI 3 FICTESTI 4 FICTESTI 5 FICTESTI 5 FICTESTI 6 FICTESTI 7 FICTESTIS 9 FICTESTIS 9 FICTESTIS	All All All All All BAD All All All All All All All All All A	0 40 210 0 0 730	13V - Lot test for QCB. Hold ell cette per	Des AQ - Anthrex puerentins E10 - FEST 1 LOT Ces ading results recommended. (#Qones) state meet hygen Test 1 animel in every lot for OCS. Sa Des Cles	de description en no test Noi for human scheumption 13k 20 ROK HOLD ALL in no test in no test or solution; may fest and release test contest a sufformt, approval.) mpliet carcase and companions can be release in no test; in no test; in no test;	Step 1. Delectime field to file Status code Step 2. Enter the text that yo ment to find, then cick "apply	745 749 749 749 749 749 749 749 749 749 749
1 FICTESTO 1 FICTESTO 2 FICTESTO 3 FICTESTO 4 FICTESTO 5 FICTESTO 4 FICTESTO 5 FICTESTO 6 FICTESTO 6 FICTESTO 6 FICTESTO 7 FICTESTO	All All AQ BHDO All All ALL ALL ALL ALL ALL ALL ALL ALL	0 40 210 0 0 730	13V - Lot test for QCB. Hold ell cette per	Des #Q - Anthrex puerentins #10 - FEST 1 LOT Cles noing results recommendes. (PDoness attaite mest hyder Tast 1 annel in every lot for OCS. Sa Cles Cles Cles Cles Cles Cles Cles	de description minis test trins test trins to FOR HOLD ALL sin a test trins test trins test trins test motified carcose and companions can be releas trins test trins test trins test	Step 1. Delections field to file Status code	100 100 100 100 100 100 100 100 100 100
1 FICTESTO 1 FICTESTO 2 FICTESTO 3 FICTESTO 2 FICTESTO 3 FICTESTO 4 FICTESTO 5 FICTESTO 6 FICTESTO 9 FICTESTO 9 FICTESTO 9 FICTESTO 9 FICTESTO	All All All All All BAD All All All All All All All All All A	0 40 210 0 0 730	13V - Lot test for QCB. Hold ell cette per	Des #Q - Anthrex puerentins #10 - FEST 1 LOT Cles noing results recommendes. (PDoness attaite mest hyder Tast 1 annel in every lot for OCS. Sa Cles Cles Cles Cles Cles Cles Cles	de description en no test Noi for human scheumption 13k 20 ROK HOLD ALL in no test in no test or solution; may fest and release test contest a sufformt, approval.) mpliet carcase and companions can be release in no test; in no test; in no test;	Step 1. Delections field to file Status code	res Tes Tes Tes Tes Tes Tes Tes Tes Tes T

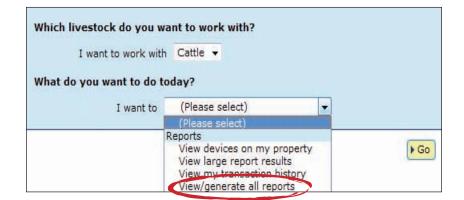


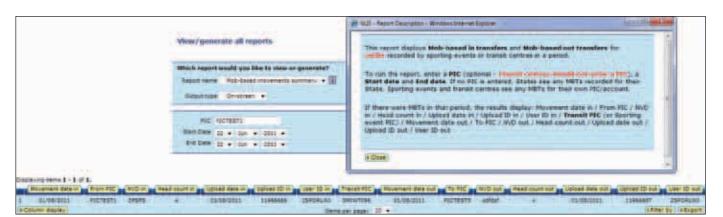


If your State authority allows you to record mob-based cattle transfers, you can run the summary report to check the details for any mob-based in or out transfers recorded for your PIC.

This report is only available to some sporting event and transit centre accounts. If your State authority allows mob-based transfers but you cannot see the report on the **View/generate all reports** menu, email **support@nlis.com.au**

- 1. Select **Cattle** as the livestock type.
- 2. Select View/generate all reports and click **Go**
- 3. Select Mob-based movements summary.
- 4. Enter a PIC, select a date range and click **▶**Go









If your State authority allows you to record **Sighted livestock** transactions, you can run the **Sighted livestock query** to check that the information recorded for your PIC is correct.

This report is only available to some sporting event and transit centre accounts. If your State authority allows **Sighted livestock** transactions but you cannot see the report on the **View/generate all reports** menu, email **support@nlis.com.au**

- 1. Log in to the database using your **sporting event** or **transit centre** account.
- 2. Select a livestock type.
- 3. Select View/generate all reports and click ▶ Go
- 4. Select Sighted livestock query.
- 5. Enter a PIC, select a date range and click ►Go

I want to work wit	h Cattle 🔻		
/hat do you want to do t	oday?		
I want to	(Please select)	-	-]
	(Please select)		
	Reports View devices on my property View large report results View my transaction history View/generate all reports		ŀ

	Wh	ich report w	ould you lik	e to view or generate?	Ø NUS -	Report Description	- Windows	s Internet Explorer	x
	84	port name	Sighted lives	tock query -					- [6]
	c	Output type	On-screen	-	This data Pou for	abase. States can inds, Sporting eve animals sighted or	view detail nts and Tra n their own	estock' details stored on the Is for PICs in their jurisdiction, ansit centres can view details i PICs. Normally, the query	
	P	Start	fication Code sighting Date sighting Date	16 - Apr - 2012	goa thos sigh anin	ts with RFID tags se tags. For a spec nted, the results sh	rather than offic PIC an how User II	animals sighted were sheep or h cattle, the query can display hd period, and for each animal D, Upload ID, PIC where Date sighted, NVD and	
pl	aying items 1	- 20 of 21.	pic	nlis id	Sightingdate	lose nvd		comments	-
					Contraction of the second				
1	ECDODAT7	11072245	CV001560	3CHECODOVEVOOL61	20-04-2012	4513663044	LIVECT	OCV STOUTED AT CAMPOBAET	COMPETITIO
	SSPORATZ	11972245	SK901560	3GMFS000XBY00161	20-04-2012	4512663844		OCK SIGHTED AT CAMPORAFT	
	SSPORATZ	11972245	SK901560	3GMFS000XBY00035	20-04-2012	4512663844	LIVEST	OCK SIGHTED AT CAMPDRAFT	COMPETITIO
	5SPORATZ 5SPORATZ	11972245 11972245	SK901560 SK901560	3GMFS000XBY00035 3GMFS000XBY00112	20-04-2012 20-04-2012	4512663844 4512663844	LIVEST	OCK SIGHTED AT CAMPDRAFT OCK SIGHTED AT CAMPDRAFT	COMPETITIO COMPETITIO
	SSPORATZ SSPORATZ SSPORATZ	11972245 11972245 11972245	SK901560 SK901560 SK901560	3GMFS000XBY00035 3GMFS000XBY00112 3GMFS000XBY03344	20-04-2012 20-04-2012 20-04-2012	4512663844 4512663844 4512663844	LIVEST	OCK SIGHTED AT CAMPDRAFT OCK SIGHTED AT CAMPDRAFT OCK SIGHTED AT CAMPDRAFT	COMPETITIO COMPETITIO COMPETITIO
	5SPORATZ 5SPORATZ 5SPORATZ 5SPORATZ	11972245 11972245 11972245 11972245	SK901560 SK901560 SK901560 SK901560	3GMFS000XBY00035 3GMFS000XBY00112 3GMFS000XBY00344 3GMFS000XBY03390	20-04-2012 20-04-2012 20-04-2012 20-04-2012	4512663844 4512663844 4512663844 4512663844	LIVESTO LIVESTO LIVESTO	OCK SIGHTED AT CAMPDRAFT OCK SIGHTED AT CAMPDRAFT OCK SIGHTED AT CAMPDRAFT OCK SIGHTED AT CAMPDRAFT	COMPETITIO COMPETITIO COMPETITIO COMPETITIO
	SSPORATZ SSPORATZ SSPORATZ	11972245 11972245 11972245	SK901560 SK901560 SK901560	3GMFS000XBY00035 3GMFS000XBY00112 3GMFS000XBY03344	20-04-2012 20-04-2012 20-04-2012	4512663844 4512663844 4512663844	LIVESTO LIVESTO LIVESTO LIVESTO	OCK SIGHTED AT CAMPDRAFT OCK SIGHTED AT CAMPDRAFT OCK SIGHTED AT CAMPDRAFT	COMPETITIO COMPETITIO COMPETITIO COMPETITIO
	SSPORATZ SSPORATZ SSPORATZ SSPORATZ SSPORATZ	11972245 11972245 11972245 11972245 11972245	SK901560 SK901560 SK901560 SK901560 SK901560	3GMFS000XBY00035 3GMFS000XBY00112 3GMFS000XBY03344 3GMFS000XBY03390 3GMFS000XBY03329	20-04-2012 20-04-2012 20-04-2012 20-04-2012 20-04-2012	4512663844 4512663844 4512663844 4512663844 4512663844	LIVESTO LIVESTO LIVESTO LIVESTO LIVESTO	OCK SIGHTED AT CAMPDRAFT OCK SIGHTED AT CAMPDRAFT OCK SIGHTED AT CAMPDRAFT OCK SIGHTED AT CAMPDRAFT OCK SIGHTED AT CAMPDRAFT	COMPETITIO COMPETITIO COMPETITIO COMPETITIO COMPETITIO
	SSPORATZ SSPORATZ SSPORATZ SSPORATZ SSPORATZ SSPORATZ	11972245 11972245 11972245 11972245 11972245 11972245 11972245	SK901560 SK901560 SK901560 SK901560 SK901560 SK901560	3GMFS000XBY00035 3GMFS000XBY00112 3GMFS000XBY03344 3GMFS000XBY03390 3GMFS000XBY03329 3GMFS000XBY03312	20-04-2012 20-04-2012 20-04-2012 20-04-2012 20-04-2012 20-04-2012	4512663844 4512663844 4512663844 4512663844 4512663844 4512663844 4512663844	LIVESTO LIVESTO LIVESTO LIVESTO LIVESTO LIVESTO	OCK SIGHTED AT CAMPDRAFT OCK SIGHTED AT CAMPDRAFT	COMPETITIO COMPETITIO COMPETITIO COMPETITIO COMPETITIO COMPETITIO
	SSPORATZ SSPORATZ SSPORATZ SSPORATZ SSPORATZ SSPORATZ	11972245 11972245 11972245 11972245 11972245 11972245 11972245	SK901560 SK901560 SK901560 SK901560 SK901560 SK901560 SK901560	3GMF5000XBV00035 3GMF5000XBV00112 3GMF5000XBV03344 3GMF5000XBV03390 3GMF5000XBV03329 3GMF5000XBV03312 3GMF5000XBV03397	20-04-2012 20-04-2012 20-04-2012 20-04-2012 20-04-2012 20-04-2012 20-04-2012	4512663844 4512663844 4512663844 4512663844 4512663844 4512663844 4512663844	LIVEST LIVEST LIVEST LIVEST LIVEST LIVEST LIVEST	OCK SIGHTED AT CAMPDRAFT OCK SIGHTED AT CAMPDRAFT	COMPETITIO COMPETITIO COMPETITIO COMPETITIO COMPETITIO COMPETITIO COMPETITIO
	SSPORATZ SSPORATZ SSPORATZ SSPORATZ SSPORATZ SSPORATZ SSPORATZ SSPORATZ	11972245 11972245 11972245 11972245 11972245 11972245 11972245 11972245 11972245	SK901560 SK901560 SK901560 SK901560 SK901560 SK901560 SK901560	3GMF5000XBV00035 3GMF5000XBV00112 3GMF5000XBV03344 3GMF5000XBV03390 3GMF5000XBV03329 3GMF5000XBV03312 3GMF5000XBV03397 3GMF5000XBV03394	20-04-2012 20-04-2012 20-04-2012 20-04-2012 20-04-2012 20-04-2012 20-04-2012 20-04-2012	4512663844 4512663844 4512663844 4512663844 4512663844 4512663844 4512663844 4512663844	LIVEST LIVEST LIVEST LIVEST LIVEST LIVEST LIVEST LIVEST	OCK SIGHTED AT CAMPDRAFT OCK SIGHTED AT CAMPDRAFT	COMPETITIO COMPETITIO COMPETITIO COMPETITIO COMPETITIO COMPETITIO COMPETITIO
	SSPORATZ SSPORATZ SSPORATZ SSPORATZ SSPORATZ SSPORATZ SSPORATZ SSPORATZ	11972245 11972245 11972245 11972245 11972245 11972245 11972245 11972245 11972245	SK901560 SK901560 SK901560 SK901560 SK901560 SK901560 SK901560 SK901560	3GMFS000XBV00035 3GMFS000XBV00112 3GMFS000XBV03344 3GMFS000XBV03390 3GMFS000XBV03329 3GMFS000XBV03312 3GMFS000XBV03397 3GMFS000XBV03394 3GMFS000XBV03365	20-04-2012 20-04-2012 20-04-2012 20-04-2012 20-04-2012 20-04-2012 20-04-2012 20-04-2012 20-04-2012	4512663844 4512663844 4512663844 4512663844 4512663844 4512663844 4512663844 4512663844 4512663844	LIVEST LIVEST LIVEST LIVEST LIVEST LIVEST LIVEST LIVEST LIVEST	OCK SIGHTED AT CAMPDRAFT OCK SIGHTED AT CAMPDRAFT	COMPETITIO COMPETITIO COMPETITIO COMPETITIO COMPETITIO COMPETITIO COMPETITIO COMPETITIO
	SSPORATZ SSPORATZ SSPORATZ SSPORATZ SSPORATZ SSPORATZ SSPORATZ SSPORATZ SSPORATZ	11972245 11972245 11972245 11972245 11972245 11972245 11972245 11972245 11972245 11972245	SK901560 SK901560 SK901560 SK901560 SK901560 SK901560 SK901560 SK901560 SK901560	3GMFS000XBV00035 3GMFS000XBV00112 3GMFS000XBV03344 3GMFS000XBV03390 3GMFS000XBV03329 3GMFS000XBV03312 3GMFS000XBV03397 3GMFS000XBV03394 3GMFS000XBV03365 3GMFS000XBV03393	20-04-2012 20-04-2012 20-04-2012 20-04-2012 20-04-2012 20-04-2012 20-04-2012 20-04-2012 20-04-2012 20-04-2012	4512663844 4512663844 4512663844 4512663844 4512663844 4512663844 4512663844 4512663844 4512663844 4512663844	LIVEST LIVEST LIVEST LIVEST LIVEST LIVEST LIVEST LIVEST LIVEST	OCK SIGHTED AT CAMPDRAFT OCK SIGHTED AT CAMPDRAFT	COMPETITIO COMPETITIO COMPETITIO COMPETITIO COMPETITIO COMPETITIO COMPETITIO COMPETITIO COMPETITIO
	SSPORATZ SSPORATZ SSPORATZ SSPORATZ SSPORATZ SSPORATZ SSPORATZ SSPORATZ SSPORATZ SSPORATZ	11972245 11972245 11972245 11972245 11972245 11972245 11972245 11972245 11972245 11972245 11972245	SK901560 SK901560 SK901560 SK901560 SK901560 SK901560 SK901560 SK901560 SK901560 SK901560	3GMFS000XBV00035 3GMFS000XBV00112 3GMFS000XBV03344 3GMFS000XBV03390 3GMFS000XBV03329 3GMFS000XBV03312 3GMFS000XBV03397 3GMFS000XBV03394 3GMFS000XBV03365 3GMFS000XBV03376	20-04-2012 20-04-2012 20-04-2012 20-04-2012 20-04-2012 20-04-2012 20-04-2012 20-04-2012 20-04-2012 20-04-2012 20-04-2012	4512663844 4512663844 4512663844 4512663844 4512663844 4512663844 4512663844 4512663844 4512663844 4512663844 4512663844	LIVEST LIVEST LIVEST LIVEST LIVEST LIVEST LIVEST LIVEST LIVEST	OCK SIGHTED AT CAMPDRAFT OCK SIGHTED AT CAMPDRAFT	COMPETITIO COMPETITIO COMPETITIO COMPETITIO COMPETITIO COMPETITIO COMPETITIO COMPETITIO COMPETITIO COMPETITIO
	SSPORATZ SSPORATZ SSPORATZ SSPORATZ SSPORATZ SSPORATZ SSPORATZ SSPORATZ SSPORATZ SSPORATZ	11972245 11972245 11972245 11972245 11972245 11972245 11972245 11972245 11972245 11972245 11972245 11972245	SK901560 SK901560 SK901560 SK901560 SK901560 SK901560 SK901560 SK901560 SK901560 SK901560	3GMFS000XBV00035 3GMFS000XBV00112 3GMFS000XBV03344 3GMFS000XBV03340 3GMFS000XBV03329 3GMFS000XBV03312 3GMFS000XBV03397 3GMFS000XBV03394 3GMFS000XBV03365 3GMFS000XBV03376 3GMFS000XBV03350	20-04-2012 20-04-2012 20-04-2012 20-04-2012 20-04-2012 20-04-2012 20-04-2012 20-04-2012 20-04-2012 20-04-2012 20-04-2012 20-04-2012	4512663844 4512663844 4512663844 4512663844 4512663844 4512663844 4512663844 4512663844 4512663844 4512663844 4512663844 4512663844	LIVEST LIVEST LIVEST LIVEST LIVEST LIVEST LIVEST LIVEST LIVEST	OCK SIGHTED AT CAMPDRAFT OCK SIGHTED AT CAMPDRAFT	COMPETITIO COMPETITIO COMPETITIO COMPETITIO COMPETITIO COMPETITIO COMPETITIO COMPETITIO COMPETITIO COMPETITIO COMPETITIO COMPETITIO URAL SHOW
	SSPORATZ SSPORATZ SSPORATZ SSPORATZ SSPORATZ SSPORATZ SSPORATZ SSPORATZ SSPORATZ SSPORATZ SSPORATZ	11972245 11972245 11972245 11972245 11972245 11972245 11972245 11972245 11972245 11972245 11972245 11972245 11972248	SK901560 SK901560 SK901560 SK901560 SK901560 SK901560 SK901560 SK901560 SK901560 SK901560 SK901560	3GMFS000XBV00035 3GMFS000XBV00112 3GMFS000XBV03344 3GMFS000XBV03340 3GMFS000XBV03329 3GMFS000XBV03312 3GMFS000XBV03397 3GMFS000XBV03394 3GMFS000XBV03365 3GMFS000XBV03376 3GMFS000XBV03350 3GMFS000XBV03350	20-04-2012 20-04-2012 20-04-2012 20-04-2012 20-04-2012 20-04-2012 20-04-2012 20-04-2012 20-04-2012 20-04-2012 20-04-2012 20-04-2012 28-04-2012	4512663844 4512663844 4512663844 4512663844 4512663844 4512663844 4512663844 4512663844 4512663844 4512663844 4512663844 4512663844 8456278935	LIVEST LIVEST LIVEST LIVEST LIVEST LIVEST LIVEST LIVEST LIVEST LIVEST	OCK SIGHTED AT CAMPDRAFT OCK SIGHTED AT CAMPDRAFT STOCK SIGHTED AT CAMPDRAFT STOCK SIGHTED AT AGRICULT	COMPETITIO COMPETITIO COMPETITIO COMPETITIO COMPETITIO COMPETITIO COMPETITIO COMPETITIO COMPETITIO COMPETITIO COMPETITIO COMPETITIO URAL SHOW
	SSPORATZ SSPORATZ SSPORATZ SSPORATZ SSPORATZ SSPORATZ SSPORATZ SSPORATZ SSPORATZ SSPORATZ SSPORATZ SSPORATZ	11972245 11972245 11972245 11972245 11972245 11972245 11972245 11972245 11972245 11972245 11972245 11972248 11972248	SK901560 SK901560 SK901560 SK901560 SK901560 SK901560 SK901560 SK901560 SK901560 SK901560 SK901560 SK901560	3GMFS000XBV00035 3GMFS000XBV00112 3GMFS000XBV03344 3GMFS000XBV03349 3GMFS000XBV03329 3GMFS000XBV03312 3GMFS000XBV03397 3GMFS000XBV03394 3GMFS000XBV03365 3GMFS000XBV03376 3GMFS000XBV03350 3GMFS000XBV03350 3GMFS000XBV03361 3GMFS000XBV03307	20-04-2012 20-04-2012 20-04-2012 20-04-2012 20-04-2012 20-04-2012 20-04-2012 20-04-2012 20-04-2012 20-04-2012 20-04-2012 20-04-2012 28-04-2012 28-04-2012	4512663844 4512663844 4512663844 4512663844 4512663844 4512663844 4512663844 4512663844 4512663844 4512663844 4512663844 4512663844 8456278935 8456278935	LIVEST LIVEST LIVEST LIVEST LIVEST LIVEST LIVEST LIVEST LIVEST LIVEST	OCK SIGHTED AT CAMPDRAFT OCK SIGHTED AT CAMPDRAFT	COMPETITIO COMPETITIO COMPETITIO COMPETITIO COMPETITIO COMPETITIO COMPETITIO COMPETITIO COMPETITIO COMPETITIO COMPETITIO URAL SHOW
	SSPORATZ SSPORATZ SSPORATZ SSPORATZ SSPORATZ SSPORATZ SSPORATZ SSPORATZ SSPORATZ SSPORATZ SSPORATZ SSPORATZ SSPORATZ	11972245 11972245 11972245 11972245 11972245 11972245 11972245 11972245 11972245 11972245 11972245 11972248 11972248 11972248	SK901560 SK901560 SK901560 SK901560 SK901560 SK901560 SK901560 SK901560 SK901560 SK901560 SK901560 SK901560 SK901560	3GMFS000XBV00035 3GMFS000XBV00112 3GMFS000XBV03344 3GMFS000XBV03349 3GMFS000XBV03329 3GMFS000XBV03312 3GMFS000XBV03397 3GMFS000XBV03394 3GMFS000XBV03365 3GMFS000XBV03376 3GMFS000XBV03350 3GMFS000XBV03361 3GMFS000XBV03307 3GMFS000XBV03353	20-04-2012 20-04-2012 20-04-2012 20-04-2012 20-04-2012 20-04-2012 20-04-2012 20-04-2012 20-04-2012 20-04-2012 20-04-2012 28-04-2012 28-04-2012 28-04-2012	4512663844 4512663844 4512663844 4512663844 4512663844 4512663844 4512663844 4512663844 4512663844 4512663844 4512663844 4512663844 8456278935 8456278935 8456278935	LIVEST LIVEST LIVEST LIVEST LIVEST LIVEST LIVEST LIVEST LIVEST LIVEST LIVEST LIVEST LIVEST LIVEST LIVEST	OCK SIGHTED AT CAMPDRAFT OCK SIGHTED AT CAMPDRAFT STOCK SIGHTED AT CAMPDRAFT	COMPETITIO COMPETITIO
	SSPORATZ SSPORATZ SSPORATZ SSPORATZ SSPORATZ SSPORATZ SSPORATZ SSPORATZ SSPORATZ SSPORATZ SSPORATZ SSPORATZ SSPORATZ SSPORATZ	11972245 11972245 11972245 11972245 11972245 11972245 11972245 11972245 11972245 11972245 11972245 11972245 11972248 11972248 11972248	SK901560 SK901560 SK901560 SK901560 SK901560 SK901560 SK901560 SK901560 SK901560 SK901560 SK901560 SK901560 SK901560 SK901560	3GMFS000XBV00035 3GMFS000XBV00112 3GMFS000XBV03344 3GMFS000XBV03349 3GMFS000XBV03329 3GMFS000XBV03329 3GMFS000XBV03397 3GMFS000XBV03394 3GMFS000XBV03365 3GMFS000XBV03365 3GMFS000XBV03350 3GMFS000XBV03350 3GMFS000XBV03357 3GMFS000XBV03353 3GMFS000XBV03353	20-04-2012 20-04-2012 20-04-2012 20-04-2012 20-04-2012 20-04-2012 20-04-2012 20-04-2012 20-04-2012 20-04-2012 20-04-2012 28-04-2012 28-04-2012 28-04-2012 28-04-2012	4512663844 4512663844 4512663844 4512663844 4512663844 4512663844 4512663844 4512663844 4512663844 4512663844 4512663844 4512663844 8456278935 8456278935 8456278935	LIVEST LIVEST LIVEST LIVEST LIVEST LIVEST LIVEST LIVEST LIVEST LIVEST LIVEST LIVEST LIVEST	OCK SIGHTED AT CAMPDRAFT OCK SIGHTED AT CAMPDRAFT STOCK SIGHTED AT CAMPDRAFT STOCK SIGHTED AT AGRICULT	COMPETITIO COMPETITIO





State and Territory authorities maintain their own property registration databases. This information is uploaded to the NLIS database automatically to create a centralised national PIC register. Use this report to search for contact details for a specific PIC, or for the PIC associated with a trading name or location.

Disclosure of the PIC register details is governed by the NLIS Terms of Use, but if you are permitted to view certain PIC register details, the report results will list any properties matching the criteria that you enter.

- 1. Select a **livestock type**.
- 2. Select View/generate all reports and click ► Go
- 3. Select Search the PIC register.
- 4. Enter your search criteria in one or more fields and click ▶Go

I want to work wit	h Cattle 🛨		
What do you want to do	today?		
I want to	(Please select)	•	
	(Please select)		
	Reports		-
	View devices on my propert View large report results	Y	F G
	View my transaction history View/generate all reports		

					The strength of the strength o	
hich report we	uld you like to v	view or generate?	If you know the PIC , enter it			
eport name	Search the PSC re	pmer 👘 🖬	here to	narrow the se	earch	
Output type	On-screen -		,	C exists on the		
wwput type	UN-SCIERN THE					
			_ databas	e, only one re	ecord will	
FIC	1		be displ	ayed in the re	esults.	
Sumerne	Smith .	(match any text)				
Property Name		Dimatch any text?				
Sulainess Neme	TO BE WHEN	Climetch erv text)				
.Stete	54. m					
Town	120-0-0	Climatch any text)				
Fest Code		The second state and				
Brand						
Playing items 1	20 of 100. First name	Last name Susin	tess There	fragerty name	FDC status	
PEC .	First name	(Last name) Susin	ess Name	Property name	FDC status	
and the second se	and the second se	27			-	
FRC SALISING	First name Giserre	27	records ma		Active	
FRC SALISING	First name Giserre Earre Sheriton Graeme	If any PIC		tch the	PIC status B Active Active Active Active	
SHIDDEFT SHIDDEFT SHIDDEFT SHIDDEFT SHIDDEFT SHIDDEFT SHIDDEFT	First name Oriserve Earrie Shernon Grästrie Keun	If any PIC information	records ma n you enter,	tch the they will	ACtive Active Active Active Active Active	
54.00000 54.00000 54.000070 54.000070 54.000070 54.000070 54.000077 54.000077	First name Diserre Earrie Sharnon Giserre Keun Nayden	If any PIC information	records ma	tch the they will	PIC status B Active Active Active Active Active Active	
5400000 5400000 5400000 5400000 5400000 5400000 5400000 5400000 5400000	First name Oriserve Earrie Shernon Grästrie Keun	If any PIC information	records ma n you enter,	tch the they will	PC same 6 Adres Adres Adres Adres Adres Adres Adres Adres	
FSC SALUCING SALUCING SALUCING SALUCING SALUCING SALUCING SALUCING	First name Diserre Earrie Sharnon Giserre Keun Nayden	If any PIC information	records man you enter, ad in the res	tch the they will	PIC status B Active Active Active Active Active Active	
FEC SA1025672 SA102672 SA102672 SA1072 S	First name Greenie Sternie Sternie Kevin Navden Lan K	If any PIC information be displaye	records man you enter, ad in the res	tch the they will	PC status © Active Active Active Active Active Active Active Active Active	
FRC SAUCORY SAUCORY SAUCOST SAUCOST SAUCOST SAUCOST SAUCOST SAUCOST SAUCOST SAUCOST SAUCOST SAUCOST	First name Graenie Earne Shennon Graenie Keun Nayden Lan K Gaynor Nice	If any PIC information be displaye	records ma n you enter, ed in the res	tch the they will	PTC status 10 Active Active Active Active Active Active Active Active Active Active Active Active Active	
400 54202099 2422255 24205672 24205672 24205672 24205672 24205672 24205672 24223577 24223577 24223577 24223577	First name Graenie Earne Shennon Graenie Keun Nayden Lan K Gaynor Nice	If any PIC information be displaye	records many you enter, ed in the res	tch the they will	PEC status C Active Active Active Active Active Active Active Active Active Active Active Active Active	
FIC FILESE FILES	First name Orserne Barne Shennan Greene Keun Hayten Kasynar Kasynar	If any PIC information be displaye	records ma n you enter, ed in the res	tch the they will	PEC MANAGE Active Active Active Active Active Active Active Active Active Active Active Active Active Active	
FIC FILESE FILES	First name Graenie Earne Shennon Graenie Keun Nayden Lan K Gaynor Nice	If any PIC information be displayed	records man you enter, ad in the res	tch the they will sults.	PEC MANUE Active Active Active Active Active Active Active Active Active Active Active Active Active Active Active	
FIC FILESE FILES	First name Orserne Barne Shennan Greene Keun Hayten Kasynar Kasynar	If any PIC information be displayed	records many you enter, ed in the res	tch the they will sults.	PEC MANUE Active Active Active Active Active Active Active Active Active Active Active Active Active Active Active	
To see item, cl	Free name Desense Barris Barris Barris Kenn Kenn Kenn Kenn Kenn Kenn Kenn Ken	If any PIC information be displayed	records man you enter, ad in the res	tch the they will sults.	PEC atanus C Active Act	
To see item, cl	Free name Desense Barris Barris Barris Kenn Kenn Kenn Kenn Kenn Kenn Kenn Ken	If any PIC information be displayed	records ma	tch the they will sults.	PEC status Active Ac	
To see item, cl	Free name Orserve Barne Brenos Graeme Keue Netoor Brenos Brenos Graeme Keue Netoor Brenos Brenos Graeme Keue Netoor Brenos Graeme Keue Netoor Brenos Graeme Keue Netoor Brenos Graeme Netoor Brenos Graeme Netoor Brenos Graeme Netoor Brenos Graeme Netoor Brenos Graeme Netoor Brenos Graeme Netoor Brenos Graeme Netoor Brenos Graeme Netoor Brenos Graeme Netoor Brenos Graeme Netoor Brenos Graeme Netoor Brenos Graeme Netoor Brenos Br	If any PIC information be displayed	records ma	tch the they will sults.	PEC status Active Ac	
To see	Free name Oregine Barris Barris Barris Barris Barris Keun Havian Bar Keun Harris More inform ick the PIC	If any PIC information be displayed	records ma	tch the they will sults.	PEC status Active Ac	
To see item, cl	Free name Orserve Barne Brenos Graeme Keue Netoor Brenos Brenos Graeme Keue Netoor Brenos Brenos Graeme Keue Netoor Brenos Graeme Keue Netoor Brenos Graeme Keue Netoor Brenos Graeme Netoor Brenos Graeme Netoor Brenos Graeme Netoor Brenos Graeme Netoor Brenos Graeme Netoor Brenos Graeme Netoor Brenos Graeme Netoor Brenos Graeme Netoor Brenos Graeme Netoor Brenos Graeme Netoor Brenos Graeme Netoor Brenos Graeme Netoor Brenos Br	If any PIC information be displayed	records ma	tch the they will sults.	PEC status Active Ac	





This report allows you to obtain the device numbers for animals on a property. You will need this information to submit transactions. You can choose from eight options for this report.

Instructions

- 1. Select a livestock type.
- Select View devices on my property and click So
- 3. Select a PIC.
- 4. Select a report type.
- 5. Select a date range and click ▶∞

Þ

Choose one of the following report types:

- All devices currently on my PIC
- Devices purchased
- Livestock that have moved onto my property
- Livestock that have moved off
 my property
- 🗃 NUS Report Description Winsows Internet Explo View/generate all reports To run the report for users or remea with electron type and enter a From date and To date, if neces = PIC, o taps. Which report would you like to view or generate? - 10 they deviced on my property currently an my PIC (n Device purchased
 Device that have ded as property
 Device stagptered
 Device that have an inegular status Output type: Divezvent + vic atchests .. aport Tipe All devices but IC (he date range) From Date | 31 + Jun + | 3013 + suits for the first option she son for loss, EU status, M he first option show the PIC, NLISID, AFID, Transfer date, Issue date, ee, EU status, Mgt ID (if applicable), any tag Status e.g. (N.S. D1) m To Dete at . dut . \$052 . ag in ar + Close ALIE ID 01 that and the status and blanapevie Stetus. 18. PICTEST1 PICTEST1 982 000010948490 24/03/2008 28/86/2003 NLB/H][30,301][0C/H1F] 182 POCTEST3#E+D0072 982 000014989422 (MLS.N) (20.301) (DC.N1P) 120 ROCTESTS ROCTESTS QDZ23333X8400035 QDZ23333X8400045 482 000011549321 182 000011349175 01/02/2008 04/01/2008 04/01/2008 100.105 YEE 00.101 03-02-200 Select All to see all items 124 PECTERTS QC22353348400047 982 0000312#9304 01/02/2009 BA/DE/3008 [10,301] 185 POCTENTS POCTENTS POCTENTS 0022333348400055 982 000001249100 81/02/2004 04/01/2005 on one page. 100,001 100 Q+221111×8400004 P3C1881148212982 982 000001080821 982 999999997018 DC AL 13/11/2004 27/08/2013 10/25/2005 100.101 185 **FICTERT** FUCTERTTABELIERS 982 0000000000000 27/08/2012 10/10/2008 10.001 185 POCTENTS POCTENTS POCTENTS 982 988999944037 981 990398798818 982 990999948386 10/10/200 83/85/200 (DO.ALV) (DO.JOL) (LAA.NAZ) (JOLJOL) AICTERT7X8212983 27/05/2010 24/02/221 3CFV/9384/8603531 10/00/2011 26/09/2006 100.1013 YEE POCTEORS POCTEORS POCTEORS 10 3051538716603704 982 000083038800 27/00/0012 08/111/200 (10.101) 166 48480000008883588 POG \$1600000386 08/02/201 18/12/20 60586 [10.101] ±± NB480000DEEC0821 900 014000000517 00/00/0000 18/11/2004 03427 188 Step 1. Select the field **AUCTERT** HC28084EDED000ET 900 01000048758 10/01/2012 08/05/2008 00087 NES PECTERTS RECTERTS NC2101+106011211 500 010000-0170 500 0180000+9428 12 10 201 18/02/20 185 **PICTERT2** NC293544D6000783 900 0180000w#461 12/10/2011 08/02/2008 00788 185 102 000119397578 11/08/001 18/18/2 +Next page + Citte

All deceased livestock

Livestock slaughtered

•

Livestock that have died on property

Livestock that have irregular status

When the results are displayed, if you want to search for specific items, click **Filter by** follow steps 1-2 on the filter screen and then click **Apply**.

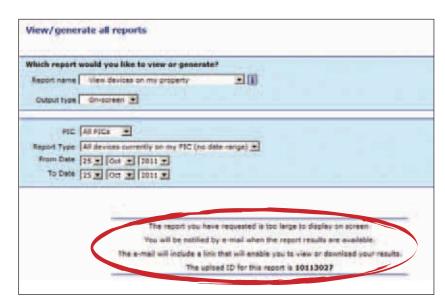
For example, if you want to view devices with an inactive status, select **Status** as the field to filter by, tick the **Inactive device box** and click **Apply**.

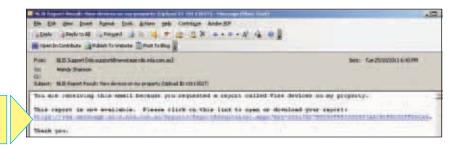
View large report results

As some reports contain a lot of data, they may take a while to process.

If your report is too large to view on screen, a message will be displayed.

You will be notified by email when the report is ready to view or you can access any large report results via the homepage.





When the report is ready to view, click the link to open the report.

Access via homepage method

- 1. Log in to the database.
- 2. Select a livestock type.
- 3. Select View large report results and click ▶ Go
- 4. Click the link under Report name for the report you require.
- 5. On the File download dialog click either:

Open to view the file

Save to store the file on your computer so that you can view it later

Cancel if you prefer not to download the file.

Which livestock do you want to work with?

I want to work with Cattle 🔻

What do you want to do today?

I want to	(Please select)	-	
	(Please select)		
·	Reports View devices on my p View large report res View my transation View/generate all rep	ults	Go

Click	on the report nam	me to open	or save the	report.
Upload ID	Report name	Status	Start time	End time
10115097	View devices on my property	Complete	10/11/2011 11:58:01 AM	10/11/2011 11:58:13 AM
10115083	View devices on my property	Complete	10/11/2011 11:55:45 AM	10/11/2011 11:55:58 AM





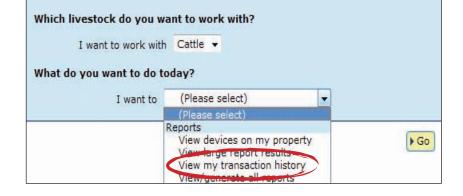
To check that your transactions were processed successfully, you should run this report after every database session. There are two ways to do this:

- Click the View my transaction history button on a transaction's Receipt screen (see right)
- Select this report from the homepage menu (see below)

Instructions

- 1. Select a livestock type.
- 2. Select View my transaction history and click ▶Go
- 3. Select a date range and click ► Continue





Enter criteria								Step	1 2				
Select	t ti	ne d	ate r	ang	e bel	w							
From	1	¥	Mar	Y	2011	Y	to	30	v	Jun	۷	2011	Y
Dis	ipla	iy er	ror fo	rma	atted u	ploi	ads						
101203	00	1400	1130120	33333	1911202	2053	9830				_		
4 Bad	k										-	Contin	ue

A **Complete** status means that your data has been processed successfully, a **Warning** status may not require any action from you but an **Error** status usually does. If you receive an **Error status** email, click the transaction's **Upload status** link for more information about the transaction.

If you would like more information about upload statuses, refer to the **Upload status categories** Tech Tip.



-	COME TO A MONTH	and the set of the set of the set of			
	and a	Serve .	at least	Tearrent Inc.	THE REAL
	10000	Pagain Collected in	(access)	NOTION A	an test
	100279	Annual Onto Leaders	(and size)	skizestek	10,000
	DALEY.	devictor:	TRANS CONTRACTOR OF	\$192034EW	10405
	1000	Section	Initial territory of	2002021-0	20022
	1825	berider .	and the second se	3001114	2402
	10707	and the	the second second second set	380000.0	10007
	inter .	better.	Name townships at	NAMES OF	10000
	(unate)	initiative .	No. No. of Conceptual Property and	Statute .	and a
	UPDIE.	desider .	This issue of some the sound of the	MEDICAN.	2600
	1918	(entite)	PERMIT NUMBER OF A	34502124	2822
	10125	lantin	Mind to management of	BRIDDIN .	1001
	10728	Revelati-	Manufacture and Annual Providence of State	3920204	12012
	inter.	leaving and	None contractory	\$950209	12602
	10728	Seetiles .	Noted Installation of	3522294	2627
	SMM .	Series .	Noticed communities of	3/82029/F	Mag 2 Start Tor Solt Start 10
1	10728	Service-	This loss to state works of	MMDDD2+M	
	10120	better.	The set of	100202AW	-20100 1
	107000	Seercher	THE MARK COMPANY AND ADDRESS OF	2002223-0-0	Bal freisathtas
10	19732	bribr	No.446 Contraction of Contract	10000174	441114,10101400
	1910	Senten .	Model formation or	3820274	scond
uńł.	territer Para				Han iden
-			descent T+		Page 1



The **Upload a file** method is useful if you want to record details for many devices, animals or properties, check the status of many PICs or assign different statuses in the same file. Use Microsoft Excel or Notepad to create and save the files on your computer before uploading them to the database.

If you are working in Microsoft Windows, to open Microsoft Excel click Start > Programs > Microsoft Office > Microsoft Office Excel. To open Notepad, click Start > Programs > Accessories > Notepad or Wordpad (Wordpad performs the same functions as Notepad in this case).

In the Excel file examples below, compulsory fields are shaded black but you don't need to shade fields or add field labels. Most of the file examples below show only two rows but there is no limit to the number of rows you can include in the files you upload to the database.

When creating a **Notepad file**, separate your fields with commas (no spaces).

Instructions

When you are ready to upload the file to the database:

- Click Browse to find the file that you saved on your computer and click
 Continue to proceed.
- 2. Click **Send** to submit the information.
- On the Receipt screen, click
 ▶ View my transaction history to check the upload status of the file.

Choose your file	Choose your file			
Which file would you like? Click 'Browse' to find the file you have already created. Select the file and click 'Continue'.				
C:\NLIS\LS moved onto PIC 221011.csv	Browse.			
View files I've already uploaded				
4 Back		Continue		

Transaction Device status (live exporter)	Excel – save files in CSV (con Excel: Use columns A-E (or A- In column E, enter OFF if you v or A-Z and numbers 0-9.	F to add a comment).	Enter each tag/a	nimal in a separate row. I	n column C, enter NLS.
	A A 1 999 000000038126 19/2/2	B C 2012 NLS	D	E Lost device	F
	2 NB487385XBH00213 19/2/2		IA		tus removed
	NLISID/RFID Date	Program coc	e Status code	Action Comment	
Livestock moved	Notepad: Notepad fields are in File Edit Format View He 999 000000038126,19/2/ NB487385XBH00213,19/2/ Excel: Use columns A-E but if	elp /2012,NL5,L2,ON,L /2012,NL5,IA,OFF,	ost device Inactive sta		row for each animal.
onto/off my property	A	В	С	D E	
property	1 ND553016XBZ00003		53016 77665		
	2 982 000025884234 NLISID/RFID	3HSET005 ND5 From PIC To PIC	53016 77665 NVD/Wa		-
	Notepad: Notepad fields are	File Edit Form	at View Help	p	
	in the same order as in the Excel file.	ND553016XBZ00 982 000025884	0003,3HSET0 234,3HSET0	05,ND553016,776 05,ND553016,776	6554433,22/10/2011 6554433,22/10/2011



Transaction	Excel – save files in CSV (comma separated values) format. Notepad – save files in TXT (text) format
Mob-based in and out transfers (sporting events and transit centres)	Mob-based in and out transfers cannot be submitted using the Upload a file method.
Replaced tags	Excel: Use columns A-C to enter the old and new tag numbers and the replacement date. This links the old and new tags on the database to preserve any lifetime traceability (LT) status.
	A B C 1 982 000025884698 ND553016XB200003 02/10/2011 2 QK221111XBA00009 982 000158365889 08/11/2011 Old device (NLISID/RFID) New device (NLISID/RFID) Date replaced
	Notepad: Notepad fields are in the same order as in the Excel file.File Edit Format Vicw Hclp982 000025884698,ND553016x8200003,02/10/2011 QKZZ1111xBA00009,982 000158365889,08/11/2011
Sighted livestock (sporting events and transit	Excel: Use columns A-E but if there is no NVD/Waybill or comment, columns D and E can be empty. Use a separate row for each animal. In column E, you can type up to 256 characters but only the letters a-z or A-Z and numbers 0-9.
centres)	A B C D E
	1 982 000003461042 PICTEST9 15/04/2012 4466992288 Livestock sighted at Easter Show 2 951 000003461066 PICTEST9 15/04/2012 Einstein State Show
	NLISID/RFID Sighting PIC Date sighted NVD/Waybill Comment
	Notepad: Notepad fields are
	in the same order as in the Edit Format View Help Excel file. 982 000003461042,PICIES19,15/04/2012,4466992288,L1vestock sighted at Easter show 951 000003461066,PICTEST9,15/04/2012,,

Notes

State/Territory NLIS authorities

Australian Capital Territory

Department of Territory and Municipal Services T: (02) 6207 2357 E: will.andrew@act.gov.au

New South Wales

Department of Primary Industries Local Land Services (LLS) NSW DPI NLIS Helpline: 1300 720 405 LLS Helpline: 1300 795 299 W: www.dpi.nsw.gov.au/nlis W: www.lls.nsw.gov.au E: enquiries.nlis@dpi.nsw.gov.au

Northern Territory

Department of Primary Industry and Fisheries T: (08) 8999 2030 (Darwin) (08) 8973 9754 (Katherine) (08) 8962 4458 (Tennant Creek) (08) 8951 8125 (Alice Springs) W: www.nt.gov.au/d/nlis E: ntnlis@nt.gov.au

Queensland

Department of Agriculture, Fisheries and Forestry (DAFF) Biosecurity Queensland Business Information Centre: 13 25 23 W: www.daff.qld.gov.au E: nlis_admin@daff.qld.gov.au

South Australia

Primary Industries & Regions of South Australia (PIRSA) Biosecurity SA T: 1800 654 688 W: www.pir.sa.gov.au E: pirsa.nlisdatabasenotifications@sa.gov.au

Tasmania

Department of Primary Industries, Parks, Water & Environment Biosecurity Tasmania T: 1300 368 550 W: www.dpipwe.tas.gov.au E: andrea.howard@dpipwe.tas.gov.au

Victoria

Department of Environment and Primary Industries Biosecurity Victoria, Animal Biosecurity and Welfare T: 1800 678 779 W: www.depi.vic.gov.au E: nlis.victoria@depi.vic.gov.au

Western Australia

Department of Agriculture and Food Livestock Biosecurity T: (08) 9780 6100 W: www.agric.wa.gov.au E: nlis@agric.wa.gov.au

Designed by O'Kelly & Associates Branding + Design Printed in Australia by Stonecrop Print Management Services All information contained in this guide is current as of June 2012, though subject to change. The devices shown in this guide do not indicate a preference on the part of NLIS Ltd for these specific devices. For more information about NLIS-accredited device manufacturers, please visit **www.nlis.com.au**



National Livestock Identification System Ltd PO Box 1961, North Sydney NSW 2059 Published June 2012 © ABN 34 134 745 038



NLIS Database Helpdesk

1800 654 743 support@nlis.com.au

NLIS operates a Database Helpdesk service from Monday-Friday, 9am-5pm (Sydney time). If you require assistance with the database, please note your NLIS user ID and Upload ID (if relevant) before contacting the Helpdesk. LPA Program 1800 683 111 Ipa@mla.com.au

The Livestock Production Assurance (LPA) Program is Australia's on-farm food safety certification body. LPA's food safety standards are associated with basic on-farm food safety guidelines, which underpin the food safety declarations on LPA National Vendor Declarations (NVDs). LPA accreditation is linked to Property Identification Codes (PICs). To use LPA NVDs, producers must ensure their PICs are accredited in the LPA program.

European Union Cattle Accreditation Scheme (EUCAS)

1800 305 544 eucas@agriculture.gov.au

The European Union Cattle Accreditation Scheme (EUCAS) is a national animal production scheme that guarantees full traceability of all animals through the NLIS database. It allows Australia to meet the European Union (EU) market requirements for beef by segregating cattle that have never been treated with hormonal growth promotants (HGPs) at any time.

NLIS operates in partnership with the Australian meat and livestock industries and state and federal governments

Collaborating partners of the database include:



Australian Government

Department of Agriculture, Fisheries and Forestry











